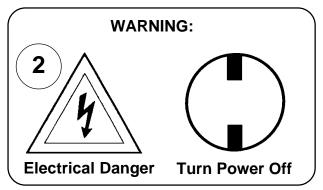
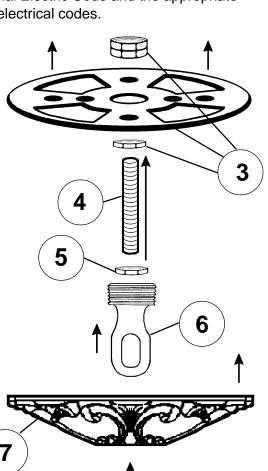
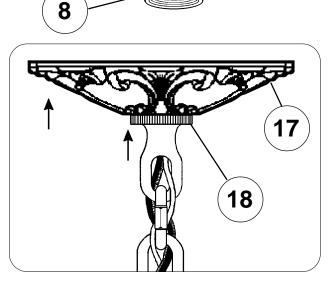
## Instructions for electrician STEPS 2 - 18

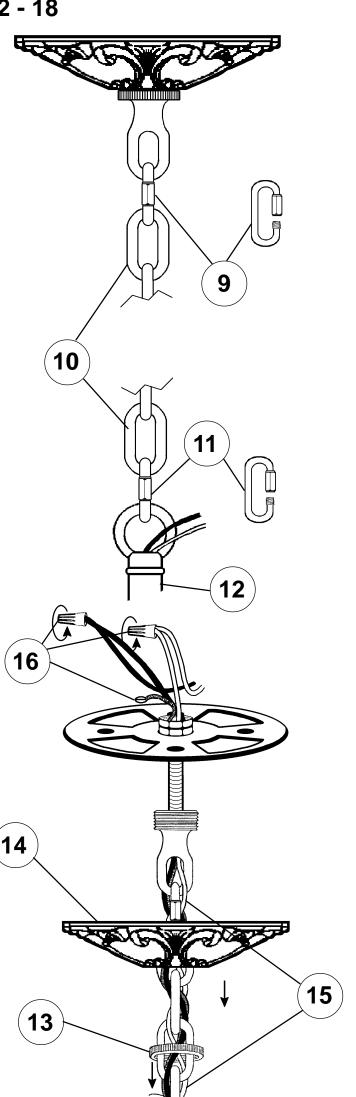
**WARNING:** THIS LUMINAIRE MUST BE MOUNTED OR SUPPORTED INDEPENDENTLY OF AN OUTLET BOX.



All electrical components must be installed by a licensed electrician in accordance with the National Electric Code and the appropriate local electrical codes.







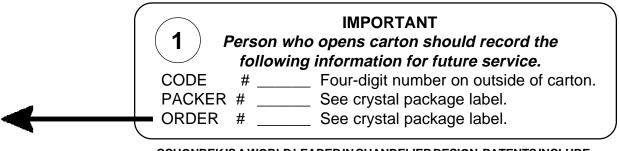
## CHANDELIER 5011- \_\_\_ A TRIM DIAGRAM

(Finish Option)



## **SCHONBEK**®

See diagram on back page Follow steps in exact order Save this trim diagram for future reference



SCHONBEK IS A WORLD LEADER IN CHANDELIER DESIGN. PATENTS INCLUDE: #D5,460,269 & #D5,873,652

## Instructions for crystal trimming STEPS 19 - 37

